

WENATCHEE APPLESOX SERIES NOTES

2019 SCHEDULE

12-15 1st half, **4-2** 2nd half

June 6/3 vs CCL Showcase, 10-1, W 6/4 vs Victoria HarbourCats, 7-4, W 6/5 vs Victoria HarbourCats, 8-3, L 6/6 vs Victoria HarbourCats, 8-5, L 6/7 @ Yakima Valley Pippins, 4-1, L 6/8 @ Yakima Valley Pippins, 8-3, L 6/9 @ Yakima Valley Pippins, 4-2, L 6/11 vs Port Angeles Lefties, 15-9, L 6/12 vs Port Angeles Lefties, 14-7, W 6/13 vs Port Angeles Lefties, 8-3, W 6/14 vs Walla Walla Sweets, <u>3-1, L</u> 6/15 vs Walla Walla Sweets, 7-6, L 6/16 vs Walla Walla Sweets, <u>11-10, W</u> 6/18 @ Port Angeles Lefties, 7-3, W 6/19 @ Port Angeles Lefties, 9-5, W 6/20 @ Port Angeles Lefties, <u>12-2, W</u> 6/22 vs Highline Bears, <u>11-2, W</u>

6/22 vs Highline Bears, <u>11-2</u>, <u>W</u> 6/23 vs Highline Bears, <u>11-6</u>, <u>W</u> 6/25 @ Victoria HarbourCats, <u>13-5</u>, <u>L</u> 6/26 @ Victoria HarbourCats, <u>13-12</u>, <u>L</u> 6/28 @ Cowlitz Black Bears, <u>10-2</u>, <u>W</u> 6/29 @ Cowlitz Black Bears, <u>10-1</u>, <u>W</u> 6/30 @ Cowlitz Black Bears, <u>10-5</u>, <u>L</u>

July

7/2 vs Kelowna Falcons, <u>5-3, L</u> 7/3 vs Kelowna Falcons, <u>6-3, L</u> 7/4 vs Kelowna Falcons, <u>18-6, W</u> 7/5 @ Bend Elks, <u>11-1, L</u> 7/6 @ Bend Elks, 8-4, W 7/7 @ Bend Elks, 4-2, W 7/9 vs Bend Elks, 4-2, L 7/10 vs Bend Elks, 9-1, L 7/11 vs Bend Elks, 16-2, W 7/12 vs Bellingham Bells, <u>3-2, W</u> 7/13 vs Bellingham Bells, 10-8, W 7/14 vs Bellingham Bells, 8-3, W 7/15 vs US Military All-Stars, 13-8, W 7/16 @ Kelowna Falcons, 6:35 7/17 @ Kelowna Falcons, 6:35 7/18 @ Kelowna Falcons, 6:35 7/19 @ Bellingham Bells, 6:35 7/20 @ Bellingham Bells, 6:35 7/21 @ Bellingham Bells, 1:05 7/24 @ Walla Walla Sweets, 6:35 7/25 @ Walla Walla Sweets, 6:35 7/26 @ Walla Walla Sweets, 7:05 7/27 vs Portland Pickles, 6:35 7/28 vs Portland Pickles, 5:35 7/29 vs Portland Pickles, 6:35 7/31 vs CCL Showcase, 6:35 August 8/2 vs Yakima Valley Pippins, 6:35 8/3 vs Yakima Valley Pippins, 6:35 8/4 vs Yakima Valley Pippins, 5:35 8/6 vs Ridgefield Raptors, 6:35 8/7 vs Ridgefield Raptors, 6:35

THE SERIES



July 16: 6:35 p.m. July 17, 6:35 p.m. July 18, 6:35 p.m.

PROBABLE PITCHERS

WENATCHEE	KELOWNA
Sam Wyatt (1-2, 2.73 ERA)	TBD
Ryan Long (0-3, 5.21 ERA)	TBD
Seth Kuykendall (1-1, 1.86 ERA)	TBD

TONIGHT'S OPPONEN

- The Kelowna Falcons are dead-last in the WCL in the second half with a 1-5 record.
- Kelowna also finished last in the North division in the first half with a 10-16 mark.
- The Falcons picked up their first win of the season with a 3-1 win over Cowlitz last night.
- **Tyler Grissom** is tied for sixth in the WCL with eight doubles.
- Kelowna has the second-worst batting average in the WCL (.229) and the worst ERA (5.85).

2019 STANDINGS

NORTH	First Half	Second Half	Streak
Wenatchee	12-15	4-2	W4
Victoria z	18-9	5-3	L1
Port Angeles	10-17	3-3	W1
Yakima Valley	12-17	3-4	L1
Bellingham	17-11	1-4	L4
Kelowna	10-16	1-5	W1
SOUTH	First Half	Second Half	Streak
Corvallis z	21-6	4-1	W3
Cowlitz	9-17	4-2	L_2
Walla Walla	18-9	2-1	W2
	10-17	2-1	W_2
Portland			
Portland Ridgefield	13-14	3-4	W_1

BROADCAST INFORMATION RADIO



Wenatchee: 93.9 FM Chelan: 95.3 FM Brewster: 101.3 FM Omak: 101.9 FM

All games can also be listened to anywhere in the world by tuning in online here.

TV



For the second straight season, all home games will be televised live on the AppleSox Facebook page.

The radio broadcast will again be synced with the video broadcast so that fans from any location with internet access can experience AppleSox baseball.

"Like" <u>Wenatchee AppleSox</u> on Facebook and tune in at gametime.

CONTACT

Anyone looking to speak with an AppleSox player or coach should email AppleSox Communications Director Joel Norman at <u>stormingnorman@applesox.com</u>

SOX STREAKS

8/8 vs Ridgefield Raptors, 6:35

8/9 @ Corvallis Knights, 6:30 8/10, @ Corvallis Knights, 7:05

8/11 @ Corvallis Knights, 3:00

Current StreakWon 4
Last Five Games4-1
Current StreakWon 4Last Five Games4-1Last 10 Games7-3Last 5 @ Home4-1Last 5 on Road3-2
Last 5 @ Home4-1
Last 5 on Road3-2




SCORING BY INNING											
	1st	2nd	3rd	4th	5th	6th	7th	8th	9th	10th	11th
AppleSox	36	14	25	35	26	24	35	26	7	0	0
Opponents	33	14	2 1	18	17	27	17	23	9	1	1

APPLESOX **RECORD WH**

Home.9-9Road7-8June9-12July7-5August0-0Pre-All-Star Break16-17Post-All-Star Break0-0Non-League4-0First Game of Series4-7Second Game of Series4-7Second Game of Series7-4After Off-Day1-4Day Games1-1Night Games15-16Extra Innings0-2Wearing White Jerseys2-5Wearing Blue Jerseys6-6Wearing Blue Jerseys8-6Scoring 5+Runs13-6Score Iast5-11Collecting 10+ hits12-4Collecting <10 hits..4-13Homering11-6Not Homering5-11Out-Hit Opponent12-2Out-Hit by Opponent3-15Starter Goes $5+$.10-6Starters Goes <5..6-11Commit >1 Error9-9	RECORD WHEN	
Road	Home9-9	
June9-12July7-5August0-0Pre-All-Star Break16-17Post-All-Star Break0-0Non-League4-0First Game of Series4-7Second Game of Series4-7Second Game of Series7-4After Off-Day1-4Day Games1-1Night Games15-16Extra Innings0-2Wearing White Jerseys2-5Wearing Red Jerseys6-6Wearing Blue Jerseys8-6Scoring 5+Runs13-6Score Last5-11Collecting 10+ hits12-4Collecting 10+ hits12-4Collecting <10 hits.	Road7-8	
August. $0-0$ Pre-All-Star Break. $16-17$ Post-All-Star Break. $0-0$ Non-League. $4-0$ First Game of Series. $4-7$ Second Game of Series. $5-6$ Third Game of Series. $7-4$ After Off-Day. $1-4$ Day Games. $1-1$ Night Games. $15-16$ Extra Innings. $0-2$ Wearing White Jerseys. $2-5$ Wearing Blue Jerseys. $3-6$ Scoring $5+$ Runs. $13-6$ Score first. $11-6$ Score Last. $5-11$ Collecting $10+$ hits. $12-4$ Collecting <10 hits. $4-13$ Homering. $11-6$ Not Homering. $5-11$ Out-Hit Opponent. $3-15$ Starter Goes <5 . $6-11$		
August. $0-0$ Pre-All-Star Break. $16-17$ Post-All-Star Break. $0-0$ Non-League. $4-0$ First Game of Series. $4-7$ Second Game of Series. $5-6$ Third Game of Series. $7-4$ After Off-Day. $1-4$ Day Games. $1-1$ Night Games. $15-16$ Extra Innings. $0-2$ Wearing White Jerseys. $2-5$ Wearing Blue Jerseys. $3-6$ Scoring $5+$ Runs. $13-6$ Score first. $11-6$ Score Last. $5-11$ Collecting $10+$ hits. $12-4$ Collecting <10 hits. $4-13$ Homering. $11-6$ Not Homering. $5-11$ Out-Hit Opponent. $3-15$ Starter Goes <5 . $6-11$	July7-5	
Pre-All-Star Break16-17Post-All-Star Break0-0Non-League4-0First Game of Series4-7Second Game of Series5-6Third Game of Series7-4After Off-Day1-4Day Games1-1Night Games15-16Extra Innings0-2Wearing White Jerseys2-5Wearing Blue Jerseys8-6Scoring 5+Runs13-6Scoring 55 Runs2-11Score Last5-11Collecting 10+ hits12-4Collecting <10 hits		
Non-League $4-0$ First Game of Series $4-7$ Second Game of Series $5-6$ Third Game of Series $7-4$ After Off-Day $1-4$ Day Games $1-1$ Night Games $15-16$ Extra Innings $0-2$ Wearing White Jerseys $2-5$ Wearing Red Jerseys $8-6$ Scoring $5+$ Runs $2-11$ Score First $11-6$ Score First $12-4$ Collecting $10+$ hits $12-4$ Collecting <10 hits $4-13$ Homering $11-6$ Not Homering $5-11$ Out-Hit Opponent $12-2$ Out-Hit by Opponent $3-15$ Starter Goes <5 $6-11$		1
Non-League $4-0$ First Game of Series $4-7$ Second Game of Series $5-6$ Third Game of Series $7-4$ After Off-Day $1-4$ Day Games $1-1$ Night Games $15-16$ Extra Innings $0-2$ Wearing White Jerseys $2-5$ Wearing Red Jerseys $8-6$ Scoring $5+$ Runs $2-11$ Score First $11-6$ Score First $12-4$ Collecting $10+$ hits $12-4$ Collecting <10 hits $4-13$ Homering $11-6$ Not Homering $5-11$ Out-Hit Opponent $12-2$ Out-Hit by Opponent $3-15$ Starter Goes <5 $6-11$	Post-All-Star Break0-0	1
First Game of Series4-7Second Game of Series7-4After Off-Day7-4After Off-Day7-4Day Games7-4Day Games7-4Night Games7-4Night Games7-4Night Games7-4Wearing Games7-4Wearing White Jerseys2-5Wearing Red Jerseys2-5Wearing Blue Jerseys6-6Wearing Blue Jerseys6-6Scoring 5+Runs13-6Scoring 5+Runs13-6Score Last		1
Third Game of Series7-4 After Off-Day1-4 Day Games1-4 Day Games1-4 Night Games1-1 Night Games1-1 Night Games1-1 Extra Innings0-2 Wearing White Jerseys0-2 Wearing Red Jerseys0-2 Wearing Blue Jerseys0-2 Wearing Blue Jerseys0-2 Wearing Blue Jerseys0-2 Scoring 5+Runs13-6 Scoring 5+Runs13-6 Scoring 5+Runs13-6 Score Last13-6 Score Last11-6 Score Last	First Game of Series4-7	4
Third Game of Series7-4 After Off-Day1-4 Day Games1-4 Day Games1-4 Night Games1-1 Night Games1-1 Night Games1-1 Extra Innings0-2 Wearing White Jerseys0-2 Wearing Red Jerseys0-2 Wearing Blue Jerseys0-2 Wearing Blue Jerseys0-2 Wearing Blue Jerseys0-2 Scoring 5+Runs13-6 Scoring 5+Runs13-6 Scoring 5+Runs13-6 Score Last13-6 Score Last11-6 Score Last	Second Game of Series5-6	
Day Games1-1 Night Games1-1 Night Games15-16 Extra Innings0-2 Wearing White Jerseys2-5 Wearing Red Jerseys2-5 Wearing Blue Jerseys6-6 Wearing Blue Jerseys8-6 Scoring 5+Runs13-6 Scoring 5+Runs13-6 Score Jast13-6 Score Last13-6 Score Last13-6 Score Last11-6 Noter First12-4 Collecting 10+ hits12-4 Collecting 10+ hits12-4 Collecting <10 hits4-13 Homering11-6 Not Homering		ž
Day Games1-1 Night Games1-1 Night Games15-16 Extra Innings0-2 Wearing White Jerseys2-5 Wearing Red Jerseys2-5 Wearing Blue Jerseys6-6 Wearing Blue Jerseys8-6 Scoring 5+Runs13-6 Scoring 5+Runs13-6 Score Jast13-6 Score Last13-6 Score Last13-6 Score Last11-6 Noter First12-4 Collecting 10+ hits12-4 Collecting 10+ hits12-4 Collecting <10 hits4-13 Homering11-6 Not Homering	After Off-Day1-4	
Night Games $15-16$ Extra Innings $0-2$ Wearing White Jerseys $2-5$ Wearing Red Jerseys $6-6$ Wearing Blue Jerseys $8-6$ Scoring 5+Runs $13-6$ Scoring <5 Runs $2-11$ Score First $11-6$ Score Last $5-11$ Collecting $10 +$ hits $12-4$ Collecting <10 hits $4-13$ Homering $11-6$ Not Homering $5-11$ Out-Hit Opponent $12-2$ Out-Hit by Opponent $3-15$ Starter Goes $5+$ $10-6$ Starters Goes <5 $6-11$	Day Games1-1	
Extra Innings. $0-2$ Wearing White Jerseys. $2-5$ Wearing Red Jerseys. $6-6$ Wearing Blue Jerseys. $8-6$ Scoring $5+$ Runs. $13-6$ Score Ig $5+$ Runs. $2-11$ Score First. $11-6$ Score Last. $5-11$ Collecting $10+$ hits. $12-4$ Collecting <10 hits. $4-13$ Homering. $11-6$ Not Homering. $5-11$ Out-Hit Opponent. $12-2$ Out-Hit by Opponent. $3-15$ Starter Goes $5+$. $10-6$ Starters Goes $< 5.$ $6-11$	Night Games15-16	
Wearing White Jerseys2-5Wearing Red Jerseys6-6Wearing Blue Jerseys8-6Scoring $5+$ Runs13-6Scoring < 5 Runs2-11Score First11-6Score Last		2
Wearing Red Jerseys6-6Wearing Blue Jerseys8-6Scoring $5+$ Runs13-6Scoring < 5 Runs.2-11Score First11-6Score Last12-4Collecting 10+ hits12-4Collecting <10 hits		2
Wearing Blue Jerseys8-6Scoring 5 +Runs13-6Scoring < 5 Runs2-11Score First11-6Score Last	Wearing Red Jerseys6-6	
Scoring 5+Runs13-6 Scoring <5 Runs2-11	Wearing Blue Jerseys8-6	
Scoring <5 Runs2-11	Scoring 5+Runs13-6	
Score First		1
Score Last		
Collecting <10 hits4-13 Homering11-6 Not Homering5-11 Out-Hit Opponent12-2 Out-Hit by Opponent3-15 Starter Goes 5+10-6 Starters Goes <56-11		1000
Homering	Collecting 10+ hits12-4	
Homering	Collecting <10 hits4-13	
Not Homering5-11 Out-Hit Opponent12-2 Out-Hit by Opponent3-15 Starter Goes 5+10-6 Starters Goes <56-11		
Out-Hit Opponent12-2 Out-Hit by Opponent3-15 Starter Goes 5+10-6 Starters Goes <56-11		
Out-Hit by Opponent3-15 Starter Goes 5+10-6 Starters Goes <56-11	Out-Hit Opponent12-2	
Starter Goes 5+10-6 Starters Goes <56-11		
Starters Goes < 5	Starter Goes 5+10-6	
	Starters Goes < 5	

SOX STATS				
Last Game The Sox defeated the U.S. Military All-Stars, 13-8, last night at	#SoxAreHot The AppleSox' have four-in-a- row, five including last night's non-	Walk It Off Friday night was the Sox' first walk- off victory of the 2019 season.		
home.	league contest.			
Last Time The Sox dropped two of three to Kelowna from July 2-4.	Out-Hit Saturday was the Sox' 3 rd win this year when being out-hit.	Sweep The Sox outscored the Bells 21-13 in the series sweep.		

SOX WALK OFF SERIES-OPENER



- The AppleSox swept the Bellingham Bells this past • weekend at Paul Thomas Sr. Stadium.
- Friday, with runners at first and third and one out, • Kodie Kolden put down a bunt single to deliver a 3-2, walk-off win.
- Saturday, Dylan McPhillips hit a three-run homer • to give the Sox a 10-8 victory.
- Sunday, Hunter Montgomery finished a triple away from the cycle as the Sox swept the Bells, 8-2.
- The Sox picked up their second sweep and fifth series win of the season.

APPLESOX RUN DIFFERENTIAL				
Home: +18				
Road: +3				

AP	APPLESOX PITCHING LAST FOUR SEASONS						
	2018	2017	2016	2015			
Strikeouts	456	410	358	376			







and the second s	Season Team W L ERA G GS SHO SV IP SO BB H
	Summer 2019 Wenatchee AppleSox 1 2 2.73 8 2 0 0 26.1 29 10 16
A A A	DATE OPPONENT RES DEC IP R ER H SV BB SO BF OOBP OSLG OAVG ERA WHP
NO I	Jul 9 Bend L 2-4 L 5.0 3 3 4 0 1 3 21 .274 .269 .176 2.73 .99
	Jul 2 Kelowna L 3-5 - 5.0 1 0 1 0 3 7 21 .282 .247 .169 2.11 .98
	Jun 27 @Victoria L 12-13 - 2.0 2 2 1 0 3 2 8 .297 .304 .200 2.76 1.04 Jun 26 @Victoria L 4-5 L 0.0 1 1 2 0 0 0 2 .268 .314 .200 1.88 .91
	Jun 20 @Port Angeles W 12-2 W 5.0 2 2 3 0 0 8 18 .241 .265 .167 1.26 .77
	Jun 14 Walla Walla L1-3 - 3.0 0 1 0 5 11 .278 .226 .167 0.00 .86
lon lesson (@Vakima
	Valley
am Wyatt	Jun 5 Victoria L 3-8 - 5.1 1 0 2 0 3 3 20 .300 .125 .133 0.00 .94
(Tuesday)	School: Went 0-2 with a 5.52 ERA in 13 appearances for Northern Cold
(Tuesuay)	2019 Struck out 38 batters in 29.1 innings
See	Season Team W L ERA G GS SHO SV IP SO BB H
	Summer 2019 Wenatchee AppleSox 0 3 5.21 8 6 0 0 29.1 28 4 38
(20) /	DATE OPPONENT RES DEC IP R ER H SV BB SO BF OOBP OSLG OAVG ERA WHP
O promising	Jul 10 Bend L 1-9 L 4.0 2 2 5 0 1 2 18 .328 .391 .297 5.22 1.43
	Jul 3 Kelowna L 3-6 L 4.2 4 4 8 0 2 3 24 .319 .393 .295 5.33 1.42
	Jun 30 @Cowlitz L 5-10 - 1.0 1 1 2 0 0 4 .293 .356 .278 4.79 1.26 Jun 26 @Victoria L 4-5 - 4.0 3 3 7 0 0 5 19 .284 .337 .267 4.58 1.22
	Jun 18 @Port W 7-3 - 70 0 0 4 0 0 9 27 261 328 239 402 109
	Angeles in the
Am US33 N	Jun 15 Walla Walla L 6-7 - 1.1 0 0 1 0 0 2 5 .310 .415 .293 7.27 1.50 Jun 11 Port Angeles L 9-15 L 1.1 7 6 9 0 0 14 .324 .417 .306 8.59 1.64
	Jun 4 Victoria W 7-4 - 6.0 2 1 2 0 1 7 23 .130 .091 .091 1.50 .50
Ryan Long	School: 2.67 ERA in 10 games, 9 starts, as a redshirt freshman at Pomor
(Wednesday)	Pitzer Struck out 36 in 64 innings
Sein	Season Team W L ERA G GS SHO SV IP SO BB H
	Summer 2019 Wenatchee AppleSox 1 1 1.86 6 2 0 0 19.1 19 3 23
VENI	DATE OPPONENT RES DEC IP R ER H SV BB SO BF OOBP OSLG OAVG ERA WHP
	DATE OPPONENT RES DEC IP R ER H SV BS OBF OOBP OSLG OAVG ERA WHP Jul 12 Bellingham W 3-2 - 6.0 0 7 0 2 7 26 .321 .359 .299 1.86 1.34
	Jul 7 @Bend W 4-2 - 5.0 1 1 6 0 0 6 19 .309 .370 .302 2.70 1.28
	Jul 2 Kelowna L 3-5 L 1.0 3 2 3 0 0 0 6 .306 .314 .294 3.24 1.32
	Jun 16 Walla Walla W 11-10 - 3.0 3 1 3 0 1 2 13 .267 .276 .241 1.23 1.09 Jun 13 Port Angeles W 8-3 W 3.1 0 0 3 0 0 4 13 .235 .235 .235 .00 .92
4489	Jun 8 (@Yakima Valley L 3-8 - 1.0 0 0 1 0 0 4 .250 .250 .250 0.00 1.00
Kuykendall	$\begin{array}{c ccccccccccccccccccccccccccccccccccc$

<u>SIX OR MORE=WIN</u>

The Sox have won all six games in which their starter has tossed at least six innings (June 4, 18, 29; July 6, 11, 12).

CONSISTENTLY TOSSING FIVE

Sox starters have tossed five-or-more innings in nine of the last 11 games.







	2019 HOME RUN TRACKER						
Date	Player	Inning	Runners On	HR#	Opponent	Ballpark	
*June 3	Johnny Sage	2 nd	2	1	CCL Showcase	Paul Thomas Sr. Stadium	
June 6	Johnny Graham	$3^{ m rd}$	0	1	Victoria HarbourCats	Paul Thomas Sr. Stadium	
June 8	Ryan Altenberger	1 st	0	1	Yakima Valley Pippins	Yakima County Stadium	
June 12	Tyler Detloff	5^{th}	2	1	Port Angeles Lefties	Paul Thomas Sr. Stadium	
June 13	Cole McKenzie	7^{th}	0	1	Port Angeles Lefties	Paul Thomas Sr. Stadium	
June 16	Quinn Ayers	$7^{ m th}$	1	1	Walla Walla Sweets	Paul Thomas Sr. Stadium	
June 19	Kody Darcy	1 st	1	1	Port Angeles Lefties	Civic Field	
June 20	Quinn Ayers	$3^{ m rd}$	3	2	Port Angeles Lefties	Civic Field	
June 20	Kody Darcy	5^{th}	0	2	Port Angeles Lefties	Civic Field	
*June 24	Ryan Altenberger	1 st	0	1	Highline Bears	Paul Thomas Sr. Stadium	
*June 24	Cole McKenzie	1 st	0	1	Highline Bears	Paul Thomas Sr. Stadium	
June 26	Hunter Montgomery	5^{th}	0	1	Victoria HarbourCats	Royal Athletic Park	
June 27	Jason Harayda	1 st		/ 5	Victoria HarbourCats	Royal Athletic Park	
June 27	Dalton Harum	$3^{ m rd}$	0	1	Victoria HarbourCats	Royal Athletic Park	
June 28	Kodie Kolden	2nd	0	1	Cowlitz Black Bears	Story Field	
June 28	Hunter Montgomery	$7^{ m th}$	2	2	Cowlitz Black Bears	Story Field	
June 30	Kodie Kolden	1 st	0	2	Cowlitz Black Bears	Story Field	
July 3	Blake Klassen	$3^{ m rd}$	0	1	Kelowna Falcons	Paul Thomas Sr. Stadium	
July 4	Kody Darcy	5 th	0	3	Kelowna Falcons	Paul Thomas Sr. Stadium	
July 7	Cory Meyer	$2^{ m nd}$	0	1	Bend Elks	Vince Genna Stadium	
July 11	Kody Darcy	6 th	3	4	Bend Elks	Paul Thomas Sr. Stadium	
July 13	Dylan McPhillips	$7^{ m th}$	2	1	Bellingham Bells	Paul Thomas Sr. Stadium	
July 14	Hunter Montgomery	6 th	2	3	Bellingham Bells	Paul Thomas Sr. Stadium	
*July 15	Justin Lutz	6 th	1	1	U.S. Military All-Stars	Paul Thomas Sr. Stadium	
*July 15	Dalton Harum	$7^{ m th}$	2	1	U.S. Military All-Stars	Paul Thomas Sr. Stadium	

HOME RUN BREAKDOWN		
Solo: 11		
Two-Run: 3		
Three-Run: 4		
Grand Slam: 2		

HOME RUNS BY INNING	
1 st : 4	$7^{ ext{th:}} 4$
2 nd : 2	8 th : 0
3 rd : 4	9 th : 0
4 th : 0	10 th : 0
5 th : 4	11 th : 0
6 th : 2	






SINGLE-SEASON HOME RUN LEADERS

Player	HR	Season
Taylor Sparks	10	2012
Adam Nelubowich	9	2011
Bobby Carlson	7	2003
Cole Gillespie	7	2004
Ryan Howell	7	2012
Evan Douglas	7	2015
Michael Toglia	7	2016
Evan Johnson	7	2017
Nick Browne	6	2001
Justin Ehlers	6	2004
Brian Burke	6	2009
Andre Real	6	2013
Keston Hiura	6	2015
Connor McCord	6	2018
Aaron Harper	5	2002
Kris Gibson	5	2004
Eric Peterson	5	2010

APPLESOX ALL-TIME WCL AWARD-WINNERS

MVP	Michael Toglia	Mitchell Gunsolous	Steve Marquardt	
	(2016)	(2012)	(2005)	
Pitcher of	Curtis Bafus	Owen Jones (2011)		
the Year	(2018)			
Coach of	Ed Knaggs	Ed Knaggs (2010)	Ed Knaggs (2009)	Ed Knaggs (2005)
the Year	(2012)			
Batting	Payden	Curtis Van Wyck		
Champion	Crawley Lamb	(.352, 2007)		
-	(.350, 2011)			
Home Run	Michael Toglia	Taylor Sparks (9,	Adam Nelubowich	
Leader	(7, 2016)	2012)	(8, 2011)	
RBI	Michael Toglia	Mitchell Gunsolous	Adam Nelubowich	
Leader	(40, 2016)	(48, 2012)	(36, 2011)	



- On Monday night, AppleSox first baseman Dalton Harum reached base in all five of his plate appearances.
- The Wenatchee native walked three times, was hit by a pitch and hit a threerun homer in the seventh inning, 421 feet and over the center-field fence.
- With Cole McKenzie out of the lineup with a sprained wrist, Harum has primarily replaced McKenzie in center, starting two of the three games there that McKenzie has missed.





- The AppleSox have been rolling when scoring first this season, especially when scoring first in the first inning.
- Over their last five games, league and nonleague, Wenatchee has scored 14 runs in the first inning.
- The Sox have also scored first in all five games and are 11-6 in WCL games when striking first.
- Wenatchee's 36 runs scored in the first inning are its most of any frame.
- The Sox have scored just over 15-percent of their runs in the first inning.



f Wenatchee AppleSox



SEASON-BY-SEASON RESULTS

2018	26-28, 11-15 first half, 15-13 second half, 14-14 home, 12-14 road
2017	29-25, 15-12 first half, 14-13 second half, 16-11 home, 13-14 road
2016	19-35, 10-17 first half, 9-18 second half, 10-17 home, 9-18 road
2015	24-30, 12-15 home, 12-15 road
2014	30-24, 13-14 home, 17-10 road
2013	29-24, 20-6 home, 9-18 road, lost in WCL championship series
2012	37-17, 20-7 home, 17-10 road, won WCL championship
2011	39-15, 19-8 home, 20-7 road, lost in East Division Series
2010	29-19, 16-8 home, 13-11 road, won WCL championship
2009	34-14, 16-8 home, 18-6 road, won WCL championship
2008	23-19, 16-5 home, 7-14 road, lost in WCL championship series
2007	23-18, 14-7 home, 9-11 road, lost in East Division Series
2006	27-15, 15-6 home, 12-9 road, won WCL championship
2005	29-7, 15-3 home, 14-4 road, won WCL championship
2004	24-12, 10-8 home, 13-4 road, 1-0 neutral
2003	20-10, 12-4 home, 8-6 road, won PIL championship
2002	19-11, 11-6 home, 8-5 road
2001	14-16, 10-8 home, 4-8 road
2000	8-22, 3-15 home, 5-7 road

ALL-TIME HEAD COACHES

Kyle Krustangel	2017-present (71-69)
A.J. Proszek	2015-2016 (43-65)
Ed Knaggs	2001-2014 (493-273)
Gary Lewallen	2000 (8-22)

APPLESOX NO HITTERS

Clayton Mortensen and **Quinn LeSage** of the Wenatchee AppleSox combined on a no-hitter vs. Kelowna on July 27, 2005 at Elks Stadium. Wenatchee won 11-2. Mortensen pitched 6.1 innings and gave up two earned runs (walked 4, struck out 5). LeSage pitched 2.2 innings.

DJ Lidyard tossed a no-hitter vs. Moses Lake at Larson Playfield on July 19, 2006. Wenatchee won 2-0.

CELEBRATING 20 YEARS

- The 2019 season represents the 20th season for the Wenatchee AppleSox.
- Founded in 2000, the AppleSox are one of the five remaining original eight founding teams of the West Coast League.
- The AppleSox are five-time WCL Champions (2005, 2006, 2009, 2010, 2012) and the 2003 Pacific International League Champions.

ALL-TIME HEAD-TO-HEAD RECORDS

Bellingham49-37
Bend36-42
Corvallis
Cowlitz23-16
Kelowna77-33
Port Angeles15-3
Portland2-4
Ridgefield0-0
Victoria21-21
Walla Walla33-38
Yakima Valley16-23

KYLE KRUSTANGEL (third season, 71-69)



Krustangel was named the fourth coach in AppleSox history on Sept. 14, 2016.

In each of his first two seasons with the AppleSox, Krustangel had the Sox in playoff contention through the final weekend of the season.

The AppleSox have hit at least 30 home runs in both of Krustangel's two seasons at the helm after failing to match that number in the previous three seasons before his hire.







AppleSox in the Pros

*As of 5/14/2019 and prior to MLB Draft in June.











Pat Valaika



MLB



Keston Hiura

AppleSox

Level	Player	Team	Organization	Year
MLB	Marco Gonzales	Seattle Mariners	Seattle Mariners	2010
MLB	Blaine Hardy	Detroit Tigers	Detroit Tigers	
MLB	Pat Valaika	Colorado Rockies	Colorado Rockies	2011
		Los Angeles Angels		
MLB	Keston Hiura	Milwaukee Brewers	Milwaukee Brewers	2015
Triple-A	Taylor Jones	Round Rock Express (Round Rock, TX)	Houston Astros	2012
Triple-A	Tommy Milone	Tacoma Rainiers (Tacoma, WA)	Seattle Mariners	2006
Triple-A	Zack Weiss	Rochester Red Wings (Rochester, NY)	Minnesota Twins	2010
Double-A	Jeff Ames	Pensacola Blue Wahoos (Pensacola, FL)	Minnesota Twins	2010
		Northwest Arkansas Naturals (Springdale, Arkansas)		
		Arkansas Travelers (North Little Rock, AK)		
		Akron RubberDucks (Akron, OH)		
Double-A	Brandon Bailey	Corpus Christi Hooks (Corpus Christi, TX)	Houston Astros	
High-A	James Kaprielian	Stockton Ports (Stockton, CA)	Oakland Athletics	2012
		Down East Wood Ducks (Kinston, NC)		
		Lynchburg Hillcats (Lynchburg, VA)		
		Winston-Salem Dash (Winston-Salem, NC)		
High-A	John Pomeroy	Greensboro Grasshoppers (Greensboro, NC)	Miami Marlins	2014
High-A	Tanner Nishioka	Salem Red Sox (Salem, VA)	Boston Red Sox	
SS-A	Joel Condreay	Boise Hawks (Boise, ID)	Colorado Rockies	2017
Rookie	Taylor Sparks	Greeneville Reds (Tusculum, TN)	Cincinnati Reds	2012
Rookie	Cameron Kurz	Gulf Coast League Braves (Kissimmee, FL)	Atlanta Braves	2017
Rookie	Hugh Smith	Gulf Coast League Tigers West (Lakeland, FL)	Detroit Tigers	2017



Hammel Hangs Up His Cleats

After 13 seasons the first former AppleSox player to appear in an MLB game called it quits prior to the start of the 2019 season. Drafted by the Tampa Bay Rays in 2002, Jason Hammel tossed 1,810.1 innings and struck out 1,428 batters for six different teams. In 2016, he won the World Series as a member of the Chicago Cubs.

Hammel pitched for the AppleSox in 2001, going 0-1 with a 6.46 ERA in five appearances, three starts. He was a part of an AppleSox squad that made a six-game improvement from their inaugural season.















	APPLESOX TO PLAY IN MLB	
Player	Year of MLB Debut	Year(s) with AppleSox
Jason Hammel	2006	2001
Clayton Mortensen	2009	2005-06
Cole Gillespie	2010	2004
Tommy Milone	2011	2006
Steve Ames	2013	2008
Blaine Hardy	2014	2006
Chad Smith	2014	2008
Marco Gonzales	2014	2010
Trevor Brown	2015	2010
Pat Valaika	2016	2011
Zack Weiss	2018	2010
Griffin Canning	2019	2014
Keston Hiura	2019	2015

PRATER REJOINS SOX AS VOLUNTEER ASSISTANT



VOLUNTEER ASSISTANT COACH Former AppleSox utilityman Jacob Prater (2015, 17, 18) will join the AppleSox coaching staff in 2019 as a volunteer assistant. Prater will primarily be with the team at home but will travel with them for some road games. He will assist in both offensive and defensive strategy.

Prater graduated from Seattle U in the spring and slashed .279/.396/.398 as a senior.

In three seasons with the Sox, Prater hit a combined .289 in his AppleSox tenure, including a team-high .359 in 2017 and played every position except CF, P and C

ASSISTANT COACH PITCHING COACH





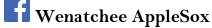
Tyler VonDracek

Cash Ulrich

Third season Ulrich is in his third season as an assistant coach with the AppleSox. He has also coached at Yakima Valley College since 2016. Prior to joining the Applesox in 2017, the Eastern Washington University graduate spent the summer of 2016 coaching the Spokane Bandits AAA American Legion team. He is a native of Spokane and spent three years coaching at his alma mater, Gonzaga prep.

First season VonDracek is in his first season as a pitching coach with the AppleSox. This will be VonDracek's second summer coaching in the West Coast League after serving as an assistant pitching coach for the Cowlitz Black Bears last summer. VonDracek has spent the last four season coaching at Yakima Valley College. This past season, the Whitworth alum was promoted from assistant pitching coach to the head pitching coach position with the Yaks.









2019 WENATCH APP **.ESOX ROSTER** F.

#	NAME	B/T	HT/WT
1	Ryan Altenberger	L/R	5-10/165
2	Kodie Kolden	R/R	5-11/183
3	Hunter Montgomery	/R/R	6-1/205
4	Dalton Harum	R/R	6-3/215
5	Seth Kuykendall	R/R	6-3/180
6	Cole McKenzie	L/R	6-2/185
7	Trent Sellers	R/R	6-1/176
8	Brett Gillis	R/R	6-2/190
9	Owen Leonard	R/R	6-0/190
10	Sam Wyatt	R/R	6-0/175
11	Connor Kiffer	R/R	6-0/170
12	Henrik Reinertser	R/R	6-0/180
13	Cameron Somme	rR/R	6-2/190
14	James Kulak	L/L	6-3/175
15	Jake Saum	LL	6-0/170
	Grant Brunt	R/R	5-11/205
	Ryan Long	R/R	6-6/180
18	Alec Gomez	R/R	6-1/175
	Justin Lutz	L/R	6-0/190
	Alex Jemal	R/R	5-11/190
	Dylan McPhillips	R/R	5-6/167
22	Max Cuenca	R/R	6-4/185
23	Gavin Gorrell	LL	6-3/220
	Tyler Detloff	R/R	6-1/180
	Blake Klassen	LL	6-2/205
26	Kody Darcy	R/R	6-2/185
27	Peter Sanchez	L/L	6-2/210
28	Jason Harayda	R/R	5-11/180
	Ryan Isler	R/R	6-4/170
30	Landon Schirer	R/R	6-5/215
31	Brett Garcia	R/R	6-3/200
32	Johnny Sage	L/R	5-10/185
		COL	CHING STA

SCHOOL Xavier Junior Washington State Portland Junior Virginia Tech Senior Yakima Valley Junior Purdue Senior Washington State Portland Washington State Senior Northern Colorado Senior Southern Illinois Junior Pacific Junior Boise State Senior Purdue UCLA Purdue Pomona Pitzer Junior Gonzaga Montana St Billings Junior Seattle U Sacramento State Junior Seattle U Boise State Montana St Billings Senior Arizona Xavier Cal Riverside Seattle U Antelope Valley Junior George Fox Junior UC Irvine Purdue Senior

YEAR HOMETOWN Sophomore Sophomore Sophomore Sophomore Freshman R-Freshman Chesterton, IN Sophomore Sophomore Sophomore Sophomore Freshman Sophomore Sophomore Sophomore R-Freshman La Mirada, CA

Morton, IL Post Falls, ID Corona, CA Wenatchee, WA Spokane, WA Billings, MT Kennewick, WA Everett, WA Seattle, WA Mill Creek, WA Maple Valley, WA San Anselmo, CA Puyallup, WA Naperville, IL Port Hueneme, CA Woodinville, WA Sammamish, WA Snoqualmie, WA Mission Viejo, CA Gilroy, CA Seattle, WA North Bend, WA Kennewick, WA Mission Viejo, CA Kent, WA Azusa, CA Glendale, AZ Sammamish, WA San Diego, CA Spokane, WA

COACHING STAFF

HEAD COACH: Kyle Krustangel

ASSISTANT COACH: Cash Ulrich

PITCHING COACH: Tyler VonDracek

VOLUNTEER ASSISTANT COACH: Jacob Prater Dronunciatione

		Fronuncia	uona		
Gorrell	gore-rel	Harayda	huh-ray-duh	Harum	hair-um
Isler	ees-ler	Kiffer	Kie-fur	Kulak	coo-lack
Krustangel	crust-angel	Romig	row-mig	Reinertsen	rhine-urt-sin
Schirer	shire	Sommer	summer		



f Wenatchee AppleSox



		APPL	ESOX ST	ARTIN	G LINE	UP BY	DEFEN	ISIVE P	OSITIO	NING	
Date	Opp	. Res.	С	1 B	2B	3B	SS	LF	CF	RF	DH
6/3	CCL	10 - 1, W	/ Meyer	Montgomery	Kolden	Darcy	Altenberger	Sage	McKenzie	Detloff	Ayers
6/4	VIC	7 - 4, W	Montgomery	McKenzie	Kolden	Darcy	Altenberger	Sage	Graham	Detloff	Gillis
6/5	VIC	8 - 3, L	Inskeep	Darcy	Gorrell	Ayers	Altenberger	Sage	McKenzie	Detloff	Sellers
6/6	VIC	8 - 5, L	Montgomery	Klassen	Ayers	Kolden	Altenberger	· Sage	McKenzie	Graham	Sellers
6/7	YAK	4-1, L	Montgomery	Inskeep	Altenberger	Gillis	Darcy	Sage	McKenzie	Detloff	Klassen
6/8	YAK	8 - 3, L	Inskeep	Klassen	Kolden	Gillis	Altenberger	· Sage	Graham	Detloff	Ayers
6/9	YAK	4 - 2, L	Montgomery	Klassen	Gorrell	Kolden	Darcy	Sage	McKenzie	Detloff	Sellers
6/11	PA	15 - 9, L	Montgomery	Klassen	Altenberger	Ayers	Darcy	Graham	McKenzie	Detloff	Sage
6/12	PA	14 - 7, W	McPhillips	Ohlsen	Kolden	Sellers	Darcy	Graham	McKenzie	Detloff	Klassen
6/13	PA	8 - 3, W	McPhillips	Klassen	Altenberger	Kolden	Sellers	Ohlsen	McKenzie	Detloff	Gillis
6/14	WW	3 - 1, L	Montgomery	Ohlsen	Ayers	Gillis	Darcy	Altenberger	McKenzie	Detloff	Sellers
6/15	WW	7 - 6, L	McPhillips	Ohlsen	Kolden	Gillis	Darcy	Graham	McKenzie	Detloff	Montgomery
6/16	WW		V McPhillips	Montgomery	Altenberger	Darcy	Kolden	Graham	McKenzie	Detloff	Ayers
6/18	PA	7-3, W	McPhillips		Altenberger	~	Kolden	Graham	McKenzie	Detloff	Montgomery
6/19	PA	9 - 5, W	Montgomery	Klassen	Darcy	Gillis	Kolden	Altenberger	McKenzie	Detloff	McPhillips
6/20		12 - 2, W	McPhillips	Ohlsen	Darcy	Ayers		Altenberger	McKenzie	Detloff	Montgomery
		11-2, W	Montgomery	Ohlsen	Ayers	Gillis	Harayda	Sage	Harum	Graham	Darcy
		14 - 6, W	McPhillips	Harum	Altenberger	Gillis	Kolden	Graham	McKenzie	Detloff	Ayers
6/25		14 - 5, L	McPhillips	Harum	Harayda	Ayers	Kolden	Sage	McKenzie		Klassen
6/26	VIC	5 - 4, L	Meyer	Ohlsen	Ayers	Gillis	Kolden	Sage			Montgomery
6/27		13 - 12, L		Klassen	Altenberger	Kolden	Harayda	Harum	McKenzie		Sage
		10 - 2, W	Montgomery	Ohlsen	Altenberger	Gillis	Kolden	Sage	McKenzie		Ayers
		10 - 1, W	McPhillips	Klassen	Harayda	Altenberger		Sage	Harum	Detloff	Montgomery
		10 - 5, L	Meyer	Klassen	McPhillips	Ayers	Kolden	Sage	McKenzie		Altenberger
7/2	KEL	5 - 3, L	Meyer	Klassen	Altenberger	Gillis	Kolden	Harum	McKenzie	Detloff	Montgomery
7/3	KEL	6 - 3, L	Montgomery	Klassen	Darcy	Ayers	Kolden	Sage	McKenzie		Altenberger
7/4		16 - 8, L	Meyer	Klassen	Ayers	Gillis	Darcy	Sage	McKenzie		Harum
7/5	BEN	11 - 1, L	McPhillips	Klassen	Altenberger	Jemal	Kolden	Sage	McKenzie		Montgomery
7/6	BEN	8 - 4, W	Montgomery	Klassen	Harayda	Gillis	Darcy	Sage	McKenzie		Kolden
7/7		4-2, W	Meyer	Klassen	Altenberger	Gillis	Darcy	Sage	McKenzie		McPhillips
7/9		4-2, L	McPhillips	Klassen	Kolden	Altenberger		Sage	McKenzie		Montgomery
7/10	BEN	9-1, L	Montgomery	Klassen	Jemal	Gillis	Kolden	Sage	McKenzie		Harum
7/11		16-2, W	McPhillips	Klassen	Altenberger	Gillis	Darcy	Harum	McKenzie		Sage
7/12		3-2, W	Montgomery	Klassen	Kolden	Kiffer	Darcy	Sage	McKenzie		Altenberger
7/13		10-8, W	McPhillips	Klassen	Kolden	Gillis	Darcy	Sage		Altenberge	v
7/14		8-3, W	Montgomery	Klassen	Kolden	Kiffer	Darcy	Sage	Harum	Detloff	Altenberger
7/15	USM	13 - 8, W	Lutz	Harum	Kiffer	Gillis	Harayda	a Jemal	Detloff	Sellers	McPhillips

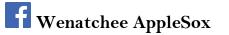




		ŀ	APPLES O	X STA	RTING	LINEUP	BY BA	ITING	ORDE	R _	
Date	Opp.	Res.	1	2	3	4	5	6	7	8	9
6/3	CCL	10 - 1, W	Altenberger	Sage	McKenzie	Montgomery	Meyer	Darcy	Ayers	Kolden	Detloff
6/4	VIC	7 - 4, W	Altenberger	Sage	McKenzie	Montgomery	Detloff	Darcy	Gillis	Kolden	Graham
6/5	VIC	8 - 3, L	Altenberger	Sage	McKenzie	Inskeep	Detloff	Darcy	Sellers	Ayers	Gorrell
6/6	VIC	8 - 5, L	Altenberger	Sage	McKenzie	Montgomery	Ayers	Klassen	Sellers	Kolden	Graham
6/7	YAK	4-1, L	Altenberger	Sage	McKenzie	Inskeep	Klassen	Montgomery	Darcy	Gillis	Detloff
6/8	YAK	8 - 3, L	Detloff	Sage	Altenberger	Inskeep	Klassen	Gillis	Ayers	Kolden	Graham
6/9	YAK	4 - 2, L	Detloff	Sage	McKenzie	Montgomery	Klassen	Sellers	Darcy	Kolden	Gorrell
6/11	PA	15 - 9, L	Detloff	Altenberger	McKenzie	Montgomery	Sage	Klassen	Darcy	Ayers	Graham
6/12	PA	14 - 7, W	Detloff	Sellers	McKenzie	Klassen	McPhillips	Darcy	Graham	Ohlsen	Kolden
6/13	PA	8 - 3, W	Detloff	Sellers	McKenzie	Klassen	McPhillips	Gillis	Altenberger	Ohlsen	Kolden
6/14	WW	3 - 1, L	Detloff	Sellers	McKenzie	Montgomery	Gillis	Darcy	Ohlsen	Ayers	Altenberger
6/15	WW		Detloff	Graham	McKenzie	Montgomery	McPhillips	Gillis	Darcy	Ohlsen	Kolden
6/16		11 - 10, W	Detloff	Graham	McKenzie	Montgomery	McPhillips	Altenberger	• Darcy	Ayers	Kolden
6/18	PA	7-3, W	Detloff	Graham	McKenzie	Montgomery	McPhillips	Altenberger	Ayers	Ohlsen	Kolden
6/19	PA	9 - 5, W	Detloff	Klassen	McKenzie	Montgomery	McPhillips	Altenberger	Gillis	Darcy	Kolden
6/20		12 - 2, W	Detloff	Altenberger	McKenzie	Montgomery	McPhillips	Darcy	Ayers	Ohlsen	Kolden
6/22	HIGH	11 - 2, W	Darcy	Graham	Sage	Montgomery	Harum	Ayers	Gillis	Ohlsen	Harayda
6/23	HIGH	14 - 6, W	Altenberger	Detloff	McKenzie	Harum (McPhillips	s Ayers	Graham	Gillis	Kolden
6/25	VIC	14 - 5, L	Detloff	Sage	McKenzie	Harum	McPhillips	s Klassen	Ayers	Harayda	Altenberger
6/26	VIC	5 - 4, L	Kolden	Sage	Mc Kenzie	Montgomery	Ayers	Meyer	Graham	Ohlsen	Gillis
6/27	VIC	13 - 12, L	Detloff	Sage	McKenzie	Harum	McPhillips	Klassen	Altenberger	Harayda	Kolden
6/28	COW	10 - 2, W	Kolden	Sage	McKenzie	Harum	Montgomery	Altenberger	Ayers	Gillis	Ohlsen
6/29	COW	10 - 1, W	Kolden .	Altenberger	Sage	Harum	McPhillips	Montgomery	Klassen	Harayda	Detloff
6/30	COW	10 - 5, L	Kolden	Sage	McKenzie	Altenberger	McPhillips	Klassen	Meyer	Ayers	Detloff
7/2	KEL	5 - 3, L	Kolden	Klassen	McKenzie	Montgomery	Meyer	Harum	Altenberger	Gillis	Detloff
7/3	KEL	6 - 3, L	Harum	Sage	Mc Kenzie	Montgomery	Klassen	Kolden	Ayers	Altenberger	Darcy
7/4	KEL	16 - 8, W	Detloff	Sage	McKenzie	Harum	Klassen	Meyer	Gillis	Ayers	Darcy
7/5	BEN	11 - 1, W	Detloff	Sage	McKenzie	Montgomery	McPhillips	Klassen	Altenberger	· Jemal	Kolden
7/6	BEN	8 - 4, W	Kolden	Sage	McKenzie	Montgomery	Klassen	Altenberger	Gillis	Darcy	Harayda
7/7	BEN	4-2, W	Altenberger	Sage	McKenzie	Klassen	McPhillips	Gillis	Darcy	Meyer	Detloff
7/9	BEN	4 - 2, L	Kolden	Sage	McKenzie	Harum	Klassen M	Aontgomery .	Altenberger	McPhillips	Darcy
7/10	BEN	9 - 1, L	Kolden	Sage	McKenzie	Harum		Montgomery		Jemal	Detloff
7/11	BEN	16-2, W	Altenberger	Sage	McKenzie	Harum	Klassen	Gillis	Darcy	McPhillips	Detloff
7/12		3-2, W	Altenberger	Sage	McKenzie	Harum	Klassen	Montgomery	Darcy	Kiffer	Kolden
7/13	BEL	10 - 8, W	Kolden .	Altenberger	Sage	Harum	Klassen	Darcy	Gillis	McPhillips	Harayda
7/14	BEL	8-3, W	Kolden .	Altenberger	Sage	Harum	Klassen	Darcy M	Montgomery	Kiffer	Detloff
7/15	USM	13 - 8, W	Detloff	Harayda	Gillis	Harum	McPhillips	s Lutz	Sellers	Kiffer	Jemal
				-			-				

APPLESOX STATS







Player	Ρ	AVG	G	AB	R	н	2B	3B	HR	RBI	BB	HBP	SO	SF	SH	SB	CS	DP	Ε
Sellers, T	Р	.391	6	23	6	9	0	0	0	2	3	0	2	0	0	0	0	1	1
McKenzie, C	OF	.370	29	108	27	40	9	0	1	12	13	8	19	2	0	11	1	2	1
Harayda, J	IF	.333	6	12	3	4	0	0	1	4	9	0	7	0	0	0	0	1	1
Gillis, B	Ρ	.327	16	52	14	17	2	1	0	7	12	1	18	3	0	5	0	0	6
Darcy, K	IF	.319	22	72	18	23	5	1	4	17	11	0	25	1	1	4	3	1	8
Kolden, K	IF	.295	28	105	15	31	7	0	2	15	9	4	18	2	1	10	1	0	11
Klassen, B	1B	.289	27	83	20	24	4	0	1	17	13	5	21	3	0	9	1	5	1
x Ayers, Q	IF	.286	17	56	7	16	2	0	2	13	3	2	19	4	1	1	1	0	2
McPhillips, D	С	.283	16	60	13	17	4	0	1	10	5	1	16	0	0	1	0	0	2
Altenberger, R	IF	.280	29	100	18	28	5	2	1	11	23	3	17	1	0	8	2	1	4
x Graham, J	OF	.278	11	36	10	10	3	0	1	5	6	4	11	0	0	0	0	1	2
Sage, J	OF	.276	24	98	22	27	7	0	0	10	14	1	15	2	0	8	1	3	0
Montgomery, H	С	.218	23	87	16	19	4	1	3	12	15	0	20	0	0	4	1	1	3
Harum, D	OF	.208	14	48	12	10	2	1	1	10	13	3	21	0	0	4	0	1	1
Detloff, T	OF	.200	28	110	14	22	3	0	1	10	6	2	35	1	1	1	1	0	1
x Meyer, C	С	.182	6	22	2	4	0	0	1	1	2	2	11	0	0	0	1	0	2
Kiffer, C	IF	.125	3	8	0	1	0	0	0	0	0	0	1	0	1	0	0	1	1
x Ohlsen, D	1B	.088	9	34	2	3	0	0	0	0	4	0	16	0	0	1	0	0	1
x Gorrell, G	IF	.000	2	6	0	0	0	0	0	1	0	0	1	1	0	0	0	0	2
x Inskeep, Z	С	.000	4	11	0	0	0	0	0	0	0	2	3	0	0	0	0	0	1
Jemal, A	Ρ	.000	3	5	0	0	0	0	0	0	4	0	4	0	0	1	0	0	2
Totals		.268	33	1136	219	305	57	6	20	157	165	38	300	20	5	68	13	18	53

Pitching

Pitching Stats | Expanded Pitching Stats | Sabermetric Pitching Stats | Print

Player	G	GS	CG	IP	н	R	ER	BB	SO	W	L	SV	2B	3B	ERA
Sanchez, P	1	0	0	0.0	1	3	3	3	0	0	0	0	0	0	0.00
Kuykendall, S	6	2	0	19.1	23	7	4	3	19	1	1	0	2	0	1.86
Gomez, A	10	0	0	17.0	15	7	5	5	18	2	1	1	3	0	2.64
Saum, J	5	3	0	20.0	14	6	6	7	26	3	0	0	3	1	2.70
Wyatt, S	8	2	0	26.1	16	10	8	10	29	1	2	0	3	0	2.73
Schirer, L	13	0	0	18.0	10	7	6	6	18	0	0	4	1	0	3.00
Reinertsen, H	6	5	0	27.0	26	21	10	13	25	2	2	0	6	1	3.33
Jemal, A	6	0	0	7.0	7	3	3	3	7	0	1	0	2	0	3.85
Gorrell, G	6	5	0	23.0	20	12	11	13	21	2	2	0	2	0	4.30
x Chase, L	3	0	0	3.2	5	4	2	1	3	1	1	0	0	0	4.90
Sommer, C	9	0	0	12.1	13	10	7	2	16	1	1	0	1	0	5.10
Long, R	8	6	0	29.1	38	19	17	4	28	0	3	0	7	1	5.21
Gillis, B	6	0	0	16.0	18	11	10	7	22	0	0	0	5	2	5.62
Leonard, O	8	1	0	15.1	19	18	11	9	19	1	1	0	5	1	6.45
Kulak, J	6	4	0	14.2	21	15	11	12	20	0	1	0	3	0	6.75
Brunt, G	6	0	0	10.2	16	10	9	10	14	0	0	0	4	2	7.59
Sellers, T	7	3	0	15.1	14	14	14	15	16	1	0	0	2	0	8.21
Isler, R	1	0	0	1.0	3	1	1	0	1	0	0	0	2	0	9.00
Garcia, B	3	0	0	4.0	3	4	4	5	5	0	0	0	1	0	9.00
Cuenca, M	3	0	0	4.0	2	5	5	6	4	0	0	0	0	0	11.25
x Romig, K	3	2	0	6.2	9	10	9	6	4	0	1	0	6	0	12.15
Owen, L	1	0	0	2.0	3	3	3	2	5	1	0	0	2	0	13.50
Total	125	33	0	292.2	296	200	159	142	320	16	17	5	60	8	4.90





-